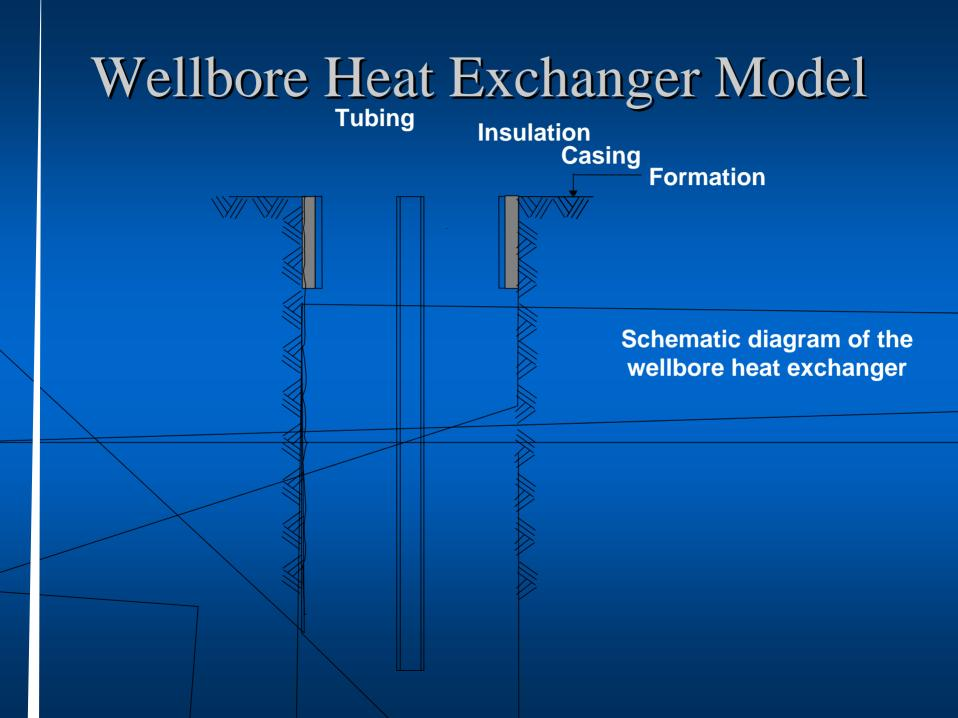
Heat Recovery from Sedimentary Formations

G. Michael Shook, Idaho National Engineering & Environmental Laboratory ChevronTexaco ETC

#### Motivation

- Studies show surface area for heat transfer crucial to energy production – Sediment A >> Fracture A Existing infrastructure reduces cost – Wells, Separators, Reinjection Potential to extend "EGS" to 6-10
- new states

# Summary of Cases Studied



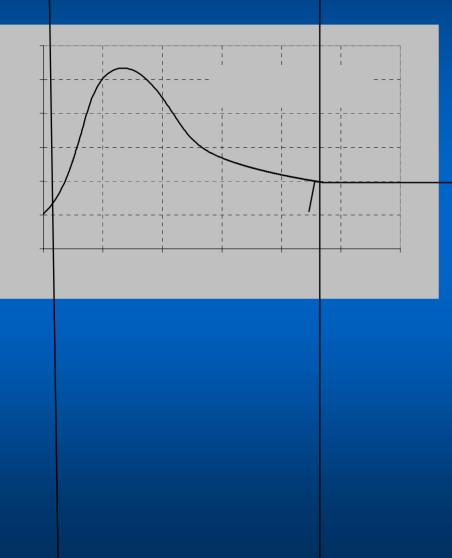
## Parametric Sensitivity Study

- **Circulation Rate**
- Wellbore diameter
- Tubing properties
- Working fluid properties
- Heat flux / wellbore depth
- Formation types

## **Optimal Parameters from Studies**

- Circulation Rate
   Ø 100 gpm
- Wellbore diameter Ø

### Best Case Results



### Summary and Conclusions

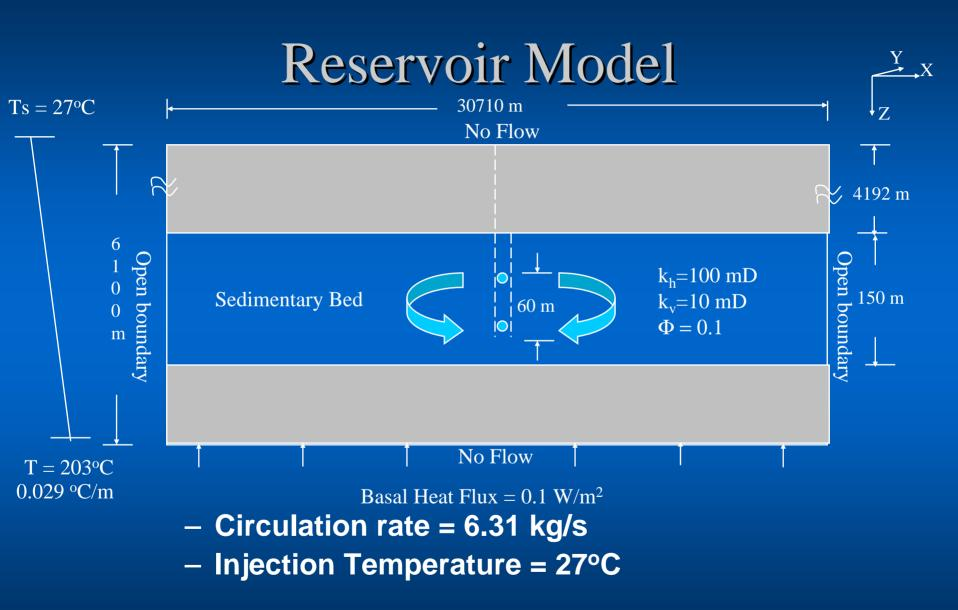
 Comprehensive sensitivity study conducted

Best Case below existing plant performance

Wellbore heat exchanger not viable even with ideal energy conversion

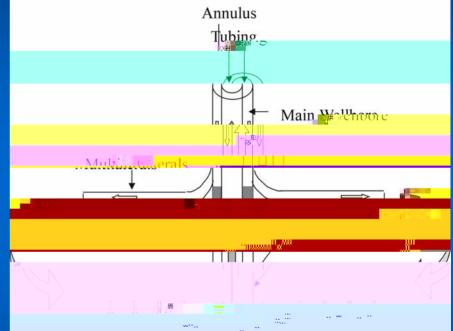
Engineered Geothermal Systems using Advanced Well

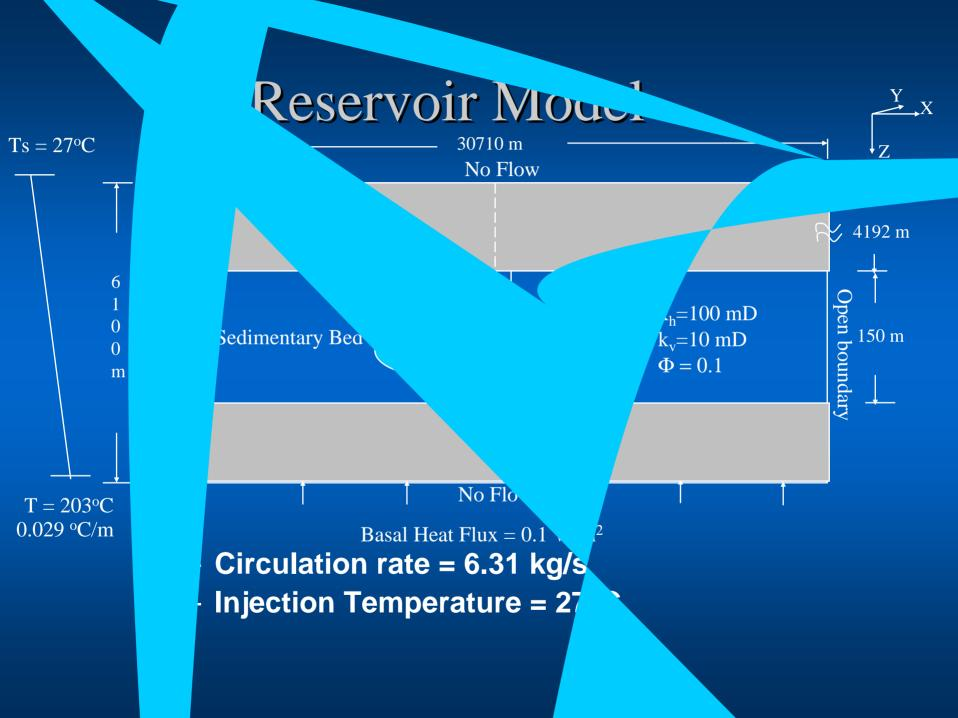
# Vertical Well Dual Perforation (DP) System



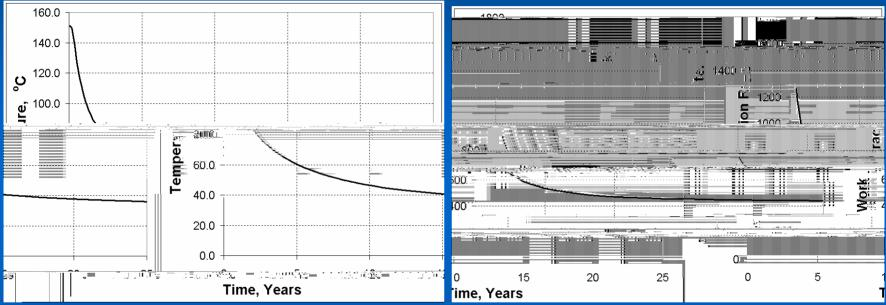
# Vertical Well Dual Lateral Doublet

Geometry - Vertical well Dual lateral doublet Improved wellbore productivity and increased reservoir exposure



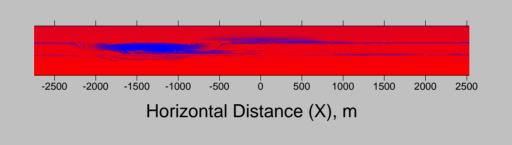


## Best Case Dual Lateral Doublet Results



- Best case Extraction Temperature : 60.4°C & Ideal Work Rate : 536 kW at 5 yrs
- Doesn't incorporate the temperature gain by conduction while flowing down
- Better technology than Dual Perforation for EGS

### Thermal/Fluid Swept Region



Summary & Conclusions **Advanced Well Technologies Evaluation**  Preliminary study conducted Potential means of achieving EGS goals Vertical Well Dual Perforation System Limited by sedimentary bed thickness **Vertical Well Dual Lateral Doublet System**  Better than Dual Perforation System but still limited sedimentary bed thickness **Horizontal Wells** - Unconstrained spacing à longer residence times, more rock-fluid contact area and higher temperatures Horizontal well multilateral doublet is promising technology for EGS

## Single Well Energy Production

Xina Xie K. Kit Bloomfield Greg Mines G. Michael Shook

### Governing Equations

Single Phase, PSS, inflow equationsPump efficiency and parasitic load

$$P_{I} - P_{wf} = \frac{q\mu}{2\pi kh} \frac{1}{2} \ln \frac{4A}{\gamma C_{A} r_{w}^{2}} + \frac{2\pi kt}{\varphi \mu cA} + S$$

### Example of Analysis Results

- Depth = 6 km
  T = 175°C
- Reservoir properties
  - $r_e = 4000 m (V_p = 250 E6 m^3)$
  - k > 50 md
  - h = 25 m
- $\Delta P = 540 Bar$ 
  - $P_{I} = 1005 bar$
  - $-\cong P_{HS}$  at 12 km

**Injection/Extraction Energy Production** 

- Primary production – Offshore production platforms
- Watered out (mature) fields
- Ongoing waterfloods